

GOVERNMENT OF KARNATAKA

DEPARTMENT OF HEALTH & FAMILY WELFARE

COVID-19

MEDIA BULLETIN

DATE: 01-04-2023

The first case of Corona Virus infection, which has caused a pandemic resulting in catastrophic health implications and human miseries throughout the globe, was detected in state on 08.03.2020. It was a case of international traveler returning to Bengaluru Urban.

A robust surveillance system with elaborate contingency plan is in place for limiting the spread of the disease.

In the fight against COVID-19 pandemic an effective intervention in the form of COVID vaccination has been implemented in Karnataka since January 16th 2021 as per Government of India operational guidelines.

The state is addressing the ongoing challenge of COVID 19 through the 5 pillars of Management i.e., "Test- Track- Treat- Vaccinate and Adherence to COVID Appropriate Behaviour".

1	Today's Discharges	96						
2	Total Discharges	4036053						
3	Today's Tests Conducted	10481						
4	Total Tests Conducted							
5	New Cases Reported Today (31.03.2023, 00:00 to 23:59)	247						
6	Total Active Cases							
7	Today's Deaths Reported	0						
8	Total Covid Deaths	40282						
9	Total Positive Cases	4077636						
10	Positivity Rate for the day (31.03.2023, 00:00 to 23:59)	2.46%						
11	Weekly Total Positivity Rate [#]	2.84%						
12	Case Fatality Rate (CFR) for the day (31.03.2023, 00:00 to 23:59)	0.00						
13	Weekly Case Fatality Rate [#] 0.20%							

From 26-03-2023 to 01-04-2023

		CUMULATIVE						
SI. No	Intl Airport	No of Intl flights	No of passengers	Passenger tested	Positive Reports	Positive (Mar -2023)	Positive since 2020	
1	Bengaluru	33	5302	116	91	0	22	3643
2	Managaluru	5	537	12	0	0	0	678

	Particulars	Cumulative
Α	Total Passengers screened at Air ports	2652129
В	Total Passengers tested at Airports	79352









Source: CoWIN Portal district wise report									
	Day 805 (till 3:30 PM)	Cumulative (16.01.2021 to 01.04.2023)							
Achievement of HCW 1st dose	О	766654							
Achievement of HCW 2nd dose	0	767122							
Achievement of HCW Precaution Dose	3	545230							
Achievement of FLW 1st dose	0	946409							
Achievement of FLW 2nd dose	0	949624							
Achievement of FLW Precaution Dose	2	610719							
Achievement of 12-14 years 1st dose	3	2325195							
Achievement of 12-14 years 2nd dose	3	2150724							
Achievement of 15-17 years 1st dose	0	2816407							
Achievement of 15-17 years 2nd dose	0	2719832							
Achievement of 18-44 years 1st dose	9	29396687							
Achievement of 18-44 years 2nd dose	17	29576305							
Achievement of 44-59yrs 1st dose	1	11601248							
Achievement of 44-59yrs 2nd dose	0	11776624							
Achievement of above 60 years 1st dose	0	7321563							
Achievement of above 60 years 2nd dose	0	7450853							
Achievement of 18+ years Precaution Dose	55	6714872							
Achievement of 60+ years Precaution Dose	2	3711306							
Achievement of > 45 years 1st dose	1	18922811							
Achievement of > 45 years 2nd dose	0	19227477							
Total 1st dose administered	13	55174163							
Total 2nd dose administered	20	55391084							
Total Precaution Doses administered	62	11582127							
Total Achievement	95	122147374							
Severe AEFIs	0	2							
Serious AEFIs	0	23							

LABORATORY DATA

Test done details -31-03-2023


Date	Rapid Antigen Detection Test	RT PCR & Other methods	Total Test
Today	4778	5703	10481
Cumulative Total (For 2023 till today)	207191	356699	563890
Cumulative Total (For 2022)	3165442	9977684	13143126
Cumulative Total (For year 2021)	6954678	35436679	42391357
Cumulative Total (for year 2020)	3726803	10469262	14196065
Cumulative Total (Tilldate)	14054114	56240324	70294438

	G	enome Se	quencing Co	OVID -19	Variants id	lentified	till date.			
SI.		March 20	21- Dec-2021	Jan-2022	?- Dec-2022	Jan	-Mar-2023	Grand Total		
No.	VoC/VoI	VOC reported	% contribution	VOC reported	contributio		% contribution	VOC reported	% contribution	
1	Alpha	156	3.50%	-	-	-		156	0.78%	
2	Beta	8	0.20%	-	-	-		8	0.04%	
3	Delta & its Sublineages	4027	90.70%	599	4.02%			4626	23.42%	
4	Others (ETA/kappa/ pango)	184	4.10%	961	6.45%	115	26.86%	1260	6.38%	
5	Omicron of Which	66	1.50%	13319	89.50%	313	73.13%	13698	69.36%	
5a	BA 1.1.529	62	93.90.%	1809	13.58%	2	0.63%	1873	13.67%	
5b	BA1	4	6.10%	132	0.99%			136	0.99%	
5c	BA2	-		9904	74.53%	16	5.11%	9920	72.41%	
5d	BA3	-	-	19	0.14%			19	0.13%	
5e	BA4	-	-	102	0.76%	0		102	0.74%	
5F	BA5	-	-	1132	8.49%			1132	8.26%	
	(i) XBB			221	1.65%	295	94.24%	516	3.76%	
	Total	4441		14879		428		19748		

^{*}Data received from SSU.









Programmatic Updates

Mental Health Counselling Data (held on 31.03.2023)

No of patients counselled	Cumulative No of patients counselled
7	2808055

1	Karnataka has operationalised State Control Room & District Control Room for real time monitoring, address COWIN portal issues, AEFI queries and media scanning.
02	"Corona Watch" Mobile AP-P- can be downloaded from https://covid19.karnataka.gov. in In this app you can see
	the spots visited by Positive Patients up to 14 days Prior to testing Positive. Also, it shows the nearest First
	Respondent Hospitals and Helpline numbers.
03	During the COVID-19 lockdown period, for assisting public on fever, cold, cough & respiratory Problems
	a unique helpline Number 14410 called "Apthamitra" has been started by Government of Karnataka. 210 lines
	have been reserved for receiving calls of COVID-19.
04	To know the Result of the Covid test using SRF ID, please followthe link-
	https://www.covidwar.karnataka.gov.in/service1

Appeal to Public: Any individual who has been in personal contact with COVID-19 infected person must remain in Home Isolation irrespective of having any symptoms or not. Also, should self-notify if symptomatic to nearest Government Hospital or free call "Aptamitra" Helpline 14410. Follow COVID appropriate behavior such as maintain personal hygiene, wear mask covering both nose and mouth, use tissue paper/handkerchief while coughing or sneezing, frequently wash hands with soap and water or use hand sanitizer, maintain social distance and avoid attending mass social gatherings etc.,

Help us to Help you←-------->Stay Home, Be Safe Let us fight COVID-19 together

All the Guidelines and Advisories are available at State Health and Family Welfare Department Website:

https://karunadu.karnataka.gov.in/hfw/kannada/Pages/covid-19.aspx

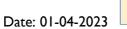
Govt. of Karnataka Official COVID-19 Information Website:

http://covid19.karnataka.gov.in

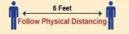
Date: 01-04-2023

COVID-19 Vaccination Program Information:

	District wise COVID-19 vaccination coverage																				
_									01.04.2023, 3:30 PM (Source: District wise coverage in CoWIN Achievement of 12-14 Achievement of 18-44 Achievemen							N Portal) Achievement	Achievement		1617 198	*. s	
	District	Achievem	ent Health C	are Worker	Achievem	ent Front Li	ne Worker		ears		ars		ars	Achievement	of 45+ years	of 18+ years	of 60+ years		Total Ad	chievement	
SI.No.		1st Dose	2nd Dose	Precaution Dose	1st Dose	2nd Dose	Precaution Dose	1st Dose	2nd Dose	1st Dose	2nd Dose	1st Dose	2nd Dose	1st Dose	2nd Dose	Precaution Dose	Precaution Dose	1st Dose	2nd Dose	Precaution Dose	Total Doses Administered
1	BBMP	210432	207280	99817	382052	373682	146776	297532	254694	361876	356129	5759109	5674056	2678556	2645479	847881	402722	9689557	9511320	1497196	20698073
2	Belagavi	44528	44845	38293	69155	69213	56500	188091	177662	232788	227724	2093254	2142165	1438683	1477869	408758	292400	4066499	4139478	795951	9001928
3	Mysore	40382	40875	27151	36042	36593	21804	109409	108266	135339	134858	1389161	1409772	1035511	1056072	509289	216950	2745844	2786436	775194	6307474
4	Bellary	22180	22599	20199	21523	21524	14633	126598	119998	157176	151503	1304893	1325520	749176	770578	404866	142773	2381546	2411722	582471	5375739
5	Tumkur	22971	23071	19934	20666	21978	14541	90168	81739	100682	97151	1077507	1079289	914909	928243	185985	113582	2226903	2231471	334042	4792416
6	Kalaburgi	23725	24007	14425	25978	26079	17282	120383	105082	151095	129137	1159555	1183568	658624	685824	154612	77833	2139360	2153697	264152	4557209
7	Vijayapura	16706	16991	12781	27566	27575	23902	100525	98473	118089	106921	1036558	1015798	640368	645098	253924	124411	1939812	1910856	415018	4265686
8	Dakshina Kannada	50266	48863	30221	14149	14562	12270	71765	67971	96011	95114	946338	955110	707647	712649	115692	89950	1886176	1894269	248133	4028578
9	Dharwad	22160	22259	19827	18317	18856	20101	74375	64792	84028	79647	902948	908848	567542	583076	186570	94079	1669370	1677478	320577	3667425
10	Hassan	17500	17788	14432	18297	18898	13927	51464	49004	60606	58282	734311	741692	610340	623356	239684	186420	1492518	1509020	454463	3456001
11	Bagalkot	18111	18325	14015	26216	26195	14267	81931	71988	93039	88739	841115	838744	538130	544685	148263	91863	1598542	1588676	268408	3455626
17	Mandya	15343	15590	14152	14442	15038	13655	54427	51484	60344	59909	691623	715261	633306	653055	254385	187866	1469485	1510337	470058	3449880
13	Raichur	14963	15297	13450	11493	11952	12244	86775	82066	82595	81068	874105	882356	465394	475558	206949	78311	1535325	1548297	310954	3394576
14	Bangalore Urban	35048	34254	21038	28908	30728	29192	56462	50752	62395	61672	950377	931882	388679	378100	231051	66281	1521869	1487388	347562	3356819
15	Chitradurga	13633	14283	14926	30005	29676	33502	60740	54835	75408	73273	701029	706883	541264	549511	166037	134435	1422079	1428461	348900	3199440
16	Shimoga	23172	22800	14411	18198	18050	9741	58274	49861	72266	70071	736037	731618	555689	562897	166948	81251	1463636	1455297	272351	3191284
17	Bidar	13603	13864	11780	22583	22960	16999	73134	67095	87232	85291	739640	764312	487462	510320	117480	79173	1423654	1463842	225432	3112928
18	Davanagere	15959	15944	11748	15943	16331	8424	54102	53396	79832	79130	697429	705373	519648	532566	198551	103088	1382913	1402740	321811	3107464
19	Kolar	14830	15157	13878	17451	18127	19243	55059	51971	76044	72652	721707	750053	452199	470947	204214	130735	1337290	1378907	368070	3084267
20	Haveri	9738	9896	8819	9053	9505	8477	59515	59135	76739	73329	727793	730010	460341	471159	128549	77299	1343179	1353034	223144	2919357
21	Koppal	10231	10364	11131	12269	12634	12547	67181	66480	84049	82476	626507	621332	355389	366640	213341	90153	1155626	1159926	327172	2642724
22	Uttar Kannada	15452	15548	13495	11067	11394	9333	44645	44058	57304	56262	575223	578275	472861	482341	131428	95681	1176552	1187878	249937	2614367
23	Udupi	24295	24330	19030	7315	7576	6916	35901	35876	49362	48965	510660	506901	463478	463261	146958	149997	1091011	1086909	322901	2500821
24	Chikkaballapur	9716	9921	9147	10770	11066	8874	44788	43144	59063	58221	546842	546750	417652	425497	200090	95205	1088831	1094599	313316	2496746
25	Yadgir	6255	6430	6433	17768	17816	12801	63198	52338	63322	58143	529629	547831	290156	306072	184143	59924	970328	988630	263301	2222259
26	Bangalore Rural	11354	11622	10572	17601	18591	16418	39917	37791	41387	40119	513249	553637	297419	298342	165772	54409	920927	960102	247171	2128200
27	Ramanagara	9262	9593	9106	12908	13422	13476	34080	31281	40087	38895	450501	463213	357906	365748	140828	121132	904744	922152	284542	2111438
28	Chikamagalur	10132	10319	8757	7874	8249	4976	33889	33572	42414	42261	423084	435203	379090	383993	131137	76231	896483	913597	221101	2031181
29	Gadag	10371	10528	9201	8980	9233	7034	41930	38755	59185	57720	487443	480970	313461	317798	89456	62202	921370	915004	167893	2004267
30	Chamarajanagar	7992	8112	7255	7017	7222	6481	30428	28833	32327	31756	427974	419891	351596	357697	114833	93019	857334	853511	221588	1932433
31	Kodagu	6344	6367	5806	4803	4899	4383	18509	18332	24323	23414	221086	229992	180335	183046	67198	41931	455400	466050	119318	1040768
	Total	766654	767122	545230	946409	949624	610719	2325195	2150724	2816407	2719832	29396687	29576305	18922811	19227477	6714872	3711306	55174163	55391084	11582127	122147374







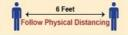




	Districtwise Abstract of COVID-19											
SI. No	District Name	t Name Positives		Today's Discharges	Total Discharges	Total Active Cases	Today's Reported Covid Deaths	Total Covid Deaths	Death due to Non- Covid reasons			
1	Bagalakote	4	41225	3	40845	11	0	369	0			
2	Ballari	11	117553	0	115698	65	0	1788	2			
3	Belagavi	3	101848	2	100832	8	0	1006	2			
4	Bengaluru Rural	3	80446	0	79508	25	0	913	0			
5	Bengaluru urban	146	1880262	60	1862629	637	0	16995	1			
6	Bidar	0	30083	1	29655	4	0	420	4			
7	Chamarajanagara	0	44390	0	43842	9	0	528	11			
8	Chikkaballapura	0	56216	0	55750	3	0	462	1			
9	Chikkamagaluru	12	58162	0	57695	60	0	407	0			
10	Chitradurga	1	46655	1	46404	9	0	242	0			
11	Dakshina Kannada	4	137235	1	135364	9	0	1852	10			
12	Davanagere	3	58217	1	57581	7	0	629	0			
13	Dharwada	3	86441	0	85010	14	0	1410	7			
14	Gadag	1	30703	0	30363	1	0	339	0			
15	Hassana	1	145909	3	144577	21	0	1309	2			
16	Haveri	3	27259	1	26576	8	0	675	0			
17	Kalaburagi	9	77793	8	76852	49	0	892	0			
18	Kodagu	2	50915	0	50555	5	0	354	1			
19	Kolara	0	64322	4	63641	14	0	667	0			
20	Koppala	1	41597	1	41050	2	0	545	0			
21	Mandya	1	102483	0	101767	4	0	712	0			
22	Mysuru	7	234191	9	231571	45	0	2575	0			
23	Raichuru	0	46361	1	45978	14	0	369	0			
24	Ramanagara	1	31338	0	30988	1	0	349	0			
25	Shivamogga	20	85228	0	83888	192	0	1147	1			
26	Tumakuru	2	160885	0	159658	4	0	1223	0			
27	Udupi	0	96470	0	95916	4	0	550	0			
28	Uttara Kannada	3	72126	0	71289	18	0	819	0			
29	Vijayapura	6	41259	0	40721	16	0	522	0			
30	Yadagiri	0	30028	0	29817	0	0	211	0			
31	Others*	0	36	0	33	0	0	3	0			
Total 247 4077636 96 4036053 1259 0 40282									42			











Annexure – I

			Today's Discharges						
SI. No	District Name	Total	Patient Number*						
1	Bagalakote	3	4133018 4133022 4133023						
2	Ballari	0	0						
3	Belagavi	2	4132802 4132967						
4	Bengaluru Rural	0	0						
5	Bengaluru Urban	60	4131881 4132077 4132555 4132558 4132564 4132565 4132594 4132619 4132640 4132647 4132650 4132679 4132681 4132691 4132697 4132575 4132595 4132601 4132620 4132654 4132657 4132660 4132665 4132674 4132682 4132683 4132711 4132725 4132749 4132758 4132761 4132762 4132772 4132773 4132781 4132792 4132796 4132816 4132818 4132827 4132831 4132838 4132845 4132858 4132868 4132869 4132871 4132897 4132908 4132961 4132965 4132646 4132680 4132757 4132903 4132917 4132662 4134124 4133760 4133799						
6	Bidar	1	4132984						
7	Chamarajanagara	0	0						
8	Chikkaballapura	0	0						
9	Chikkamagaluru	0	0						
10	Chitradurga	1	4133012						
11	DakshinaKannada	1	4133014						
12	Davanagere	1	4132901						
13	Dharwada	0	0						
14	Gadag	0	0						
15	Hassana	3	4132905 4132910 4132955						
16	Haveri	1	4133178						
17	Kalaburagi	8	4132106 4133144 4133147 4133149 4133155 4133158 4133160 4133361						
18	Kodagu	0	0						
19	Kolara	4	4133332 4133344 4133349 4133351						
20	Koppala	1	4132849						
21	Mandya	0	0						
22	Mysuru	9	4132765 4132783 4132789 4132790 4132909 4132931 4132940 4132942 4132956						
23	Raichuru	1	4132846						
24	Ramanagara	0	0						
25	Shivamogga	0	0						
26	Tumakuru	0	0						
27	Udupi	0	0						
28	Uttara Kannada	0	0						
29	Vijayapura	0	0						
30	Yadagiri	0	0						
	Total	96							

^{*} Patient numbers are State P Code

Annexure – 2

Date: 01-04-2023

No COVID-19 Death reported today.





